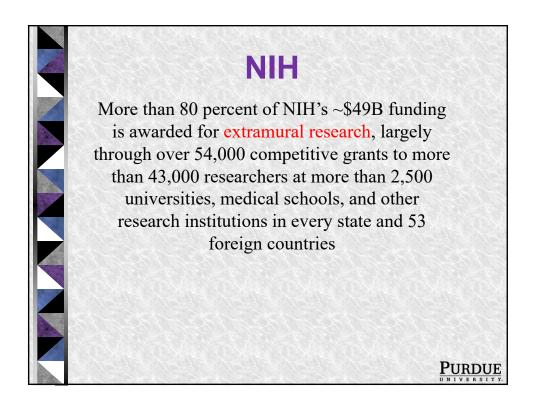
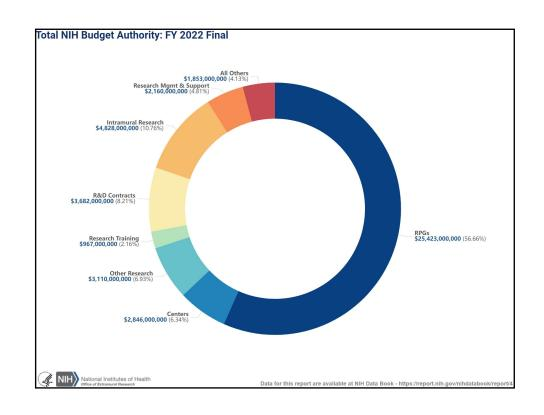
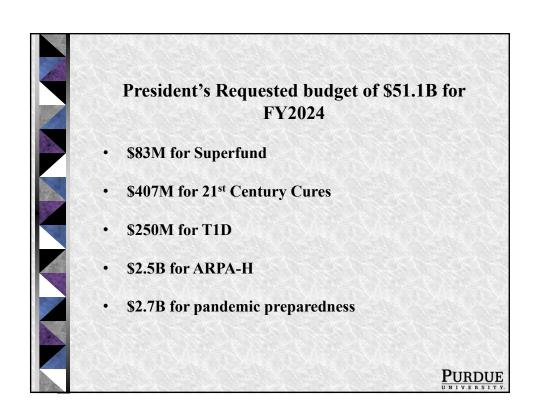


Differentia and Pro									
NIH NSF									
USDA	AHRQ								
NIST	DoD								
DoE	DHS								
		PURDUE							







ARPA-H

- This initiative will, at least initially, focus on cures for cancer, Alzheimer's Disease, diabetes and other diseases. ARPA-H will operate within the NIH but unique from the other ICs.
- Will run similarly to the Human Genome Project (1990) or Accelerating COVID-19 Therapeutics Interventions and Vaccines (ACTIV) and Rapic Acceleration of Diagnostics (RADx)
- Vaccines to prevent most cancers
- Creation of patient-specific T cells for search and destroy missions
- "zip code" targeted drugs or vectors
- 24/7 monitors
- · Brain imaging and biomarkers
- Rapid design, testing, and approval of infectious disease vaccines (100 days)
- Platforms to reduce health disparities in maternal morbidity and mortality

PURDUE

Common Fund Initiatives

FY24

- Bridge to AI
- Advancing Health Communication Science and Practice
- Human Virome Program

FY25

"A potential new program to catalyze the development, standardization, validation, and use of new methods and approaches that will more accurately model human biology. We anticipate these new methods and approaches would complement or, in some cases, replace traditional animal models, transforming the way we do basic, translational, and clinical sciences"

PURDUE

27 NIH Institutes and Centers (ICs)

Director

budgeting, strategic planning, congressional mandates

Program

portfolio management, concept/RFA writing

Review

proposal review

Advisory Council

strategic planning, concept clearance, final proposal review

PURDUE UNIVERSITY.

Funding Mechanisms

Research Projects (R01, R03, R21)

Solicited vs. Unsolicited

Generally due three times per year:


Feb 5, June 5 and Oct. 5 for R01

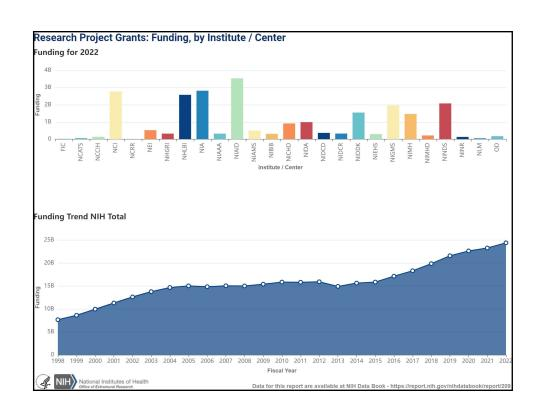
Feb 15, June 15 and Oct 15 for R03 and R21 proposals

Program Projects (P01)

Cooperative Agreements (U01, U19)

PURDUE

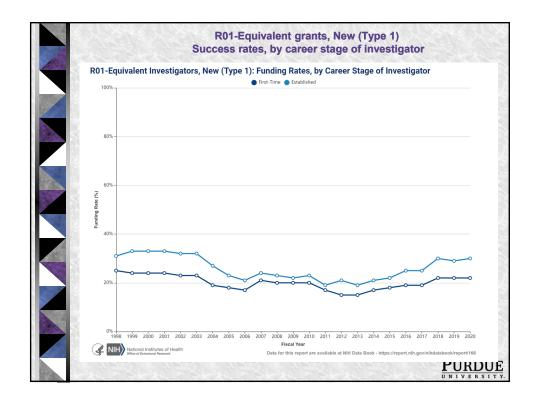




NIH Institutes / Centers	Activity Code	Number of Applications Reviewed	Number of Applications Awarded	Success Rate ³	Total Funding ⁴
NCI	R03	727	104	14.3%	\$9,120,722
NHLBI	R03	30	16	53.3%	\$1,343,723
NIDCR	R03	137	24	17.5%	\$3,492,387
NIDDK	R03	75	35	46.7%	\$2,733,896
NINDS	R03	158	35	22.2%	\$2,720,297
NIAID	R03	265	37	14.0%	\$2,912,279
NICHD	R03	367	84	22.9%	\$6,797,678
NIEHS	R03	78	7	9.0%	\$532,921
NIA	R03	205	43	21.0%	\$4,236,302
NIAMS	R03	6	3	50.0%	\$247,589
NIDCD	R03	3	0	0.0%	\$0
NIMH	R03	125	15	12.0%	\$1,185,329
NIDA	R03	142	32	22.5%	\$4,091,055
NIAAA	R03	49	7	14.3%	\$564,364
NHGRI	R03	8	2	25.0%	\$157,000
NIBIB	R03	129	23	17.8%	\$2,056,985
NIMHD	R03	35	9	25.7%	\$747,577
FIC	R03	2	0	0.0%	\$0
FY2017					

NIH Institutes / Centers	Activity Code	Number of Applications Reviewed	Number of Applications Awarded	Success Rate ³	Total Funding⁴
NCI	R21	1,901	153	8.0%	\$30,515,060
NHLBI	R21	333	35	10.5%	\$5,483,504
NIDCR	R21	220	22	10.0%	\$4,973,237
NIDDK	R21	407	30	7.4%	\$6,810,635
NINDS	R21	1,344	188	14.0%	\$44,525,922
NIAID	R21	2,550	408	16.0%	\$92,462,775
NIGMS	R21	3	3	100.0%	\$549,332
NICHD	R21	1,194	152	12.7%	\$34,694,103
NEI	R21	323	49	15.2%	\$11,260,172
NIEHS	R21	336	37	11.0%	\$8,696,641
NIA	R21	865	186	21.5%	\$43,408,922
NIAMS	R21	570	79	13.9%	\$15,852,639
NIDCD	R21	266	56	21.1%	\$11,150,098
NIMH	R21	678	120	17.7%	\$27,124,729
NIDA	R21	539	109	20.2%	\$24,411,427
NIAAA	R21	275	46	16.7%	\$9,847,715
NINR	R21	253	10	4.0%	\$2,359,940
NHGRI	R21	83	14	16.9%	\$3,617,712
NIBIB	R21	860	73	8.5%	\$15,822,295
NCCIH	R21	64	4	6.3%	\$647,308
NIMHD	R21	139	18	12.9%	\$4,232,327
FIC	R21	158	13	8.2%	\$2,570,409
NLM	R21	46	6	13.0%	\$1,172,743
NCATS	R21	11	4	36.4%	\$927,852
EV2017					

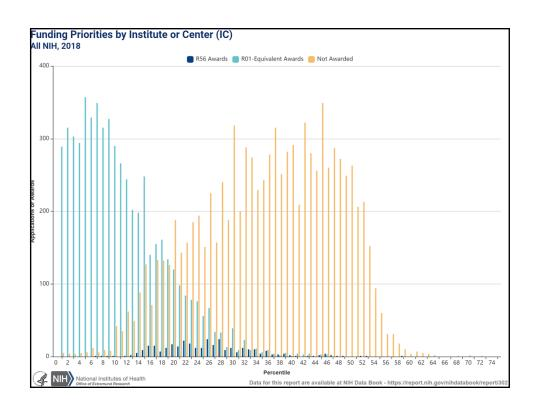
NIH Institutes / Centers	Activity Code	Number of Applications Reviewed	Number of Applications Awarded	Success Rate ³	Total Funding ⁴
NCI	R01	5,572	694	12.5%	\$318,146,726
NHLBI	R01	3,229	738	22.9%	\$405,816,910
NIDCR	R01	412	77	18.7%	\$34,326,692
NIDDK	R01	2,570	432	16.8%	\$197,648,443
NINDS	R01	2,305	374	16.2%	\$161,675,480
NIAID	R01	2,897	555	19.2%	\$308,499,044
NIGMS	R01	2,948	833	28.3%	\$305,420,554
NICHD	R01	1,533	257	16.8%	\$132,329,594
NEI	R01	868	251	28.9%	\$105,304,878
NIEHS	R01	601	86	14.3%	\$37,914,602
NIA	R01	1,646	343	20.8%	\$228,255,505
NIAMS	R01	931	165	17.7%	\$68,996,909
NIDCD	R01	471	115	24.4%	\$51,171,456
NIMH	R01	1,477	305	20.6%	\$176,235,079
NIDA	R01	1,104	191	17.3%	\$105,807,496
NIAAA	R01	443	81	18.3%	\$33,127,171
NINR	R01	280	34	12.1%	\$17,092,569
NHGRI	R01	180	41	22.8%	\$25,306,424
NIBIB	R01	458	88	19.2%	\$40,991,237
NCCIH	R01	85	15	17.6%	\$7,117,518
NIMHD	R01	227	59	26.0%	\$38,621,990
FIC	R01	35	8	22.9%	\$1,668,105
NLM	R01	79	17	21.5%	\$7,034,546
DD Common Fund	R01	143	11	7.7%	\$7,614,035
FY2017					

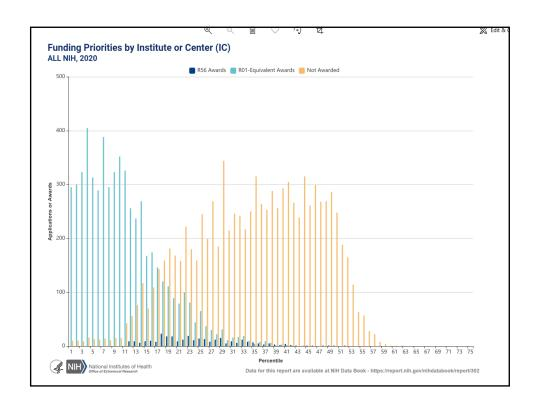


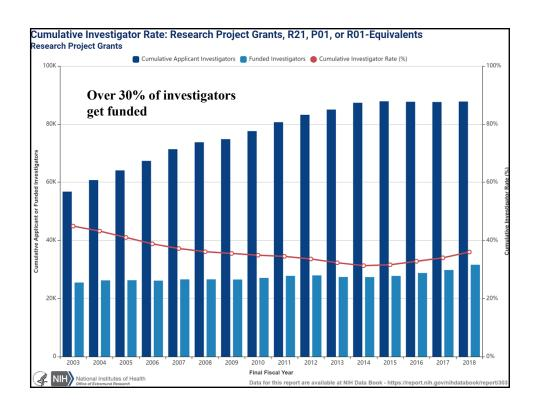


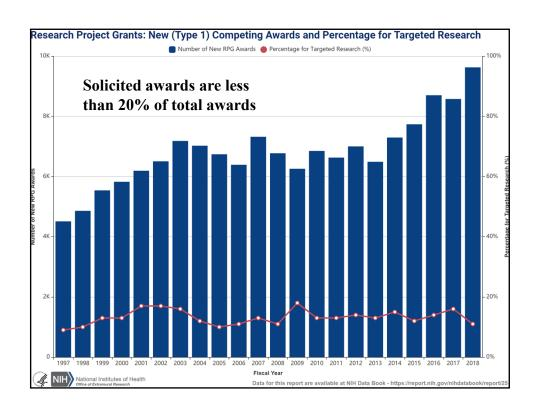
Research/Disease Areas	2014	2015	2016	2017	2018 🛓	2019	2020	2021	2022	2023
(Dollars in millions and rounded)	₹ ₹								Estimated =	Estimated =
Clinical Research	\$11,087	\$11,366	<u>\$12,176</u>	\$12,695	\$13,870	\$15,868	\$17,610	<u>\$17,681</u>	\$18,405	\$18,383
Genetics	\$7,324	<u>\$7,480</u>	\$8,070	\$8,501	\$9,105	\$9,864	\$10,544	<u>\$11,010</u>	\$11,480	\$11,425
Prevention	\$6,858	\$7,027	<u>\$7,566</u>	\$8,052	\$8,757	\$9,485	\$10,482	\$10,553	\$10,973	\$10,910
Biotechnology	\$5,889	\$6,018	\$6,433	\$6,556	\$6,923	<u>\$7,219</u>	\$7,767	\$7,847	\$8,142	\$8,014
Neurosciences	\$5,580	\$5,742	\$6,460	\$7,317	\$8,224	\$9,468	\$10,122	\$10,716	\$11,163	\$11,468
Cancer	\$5,392	\$5,389	\$5,589	\$5,980	\$6,335	\$6,520	\$7,035	\$7,362	\$7,644	\$7,459
Infectious Diseases	\$5,002	\$5,032	\$5,518	\$5,684	\$6,024	\$6,313	\$8,301	\$8,212	\$8,324	\$8,031
Women's Health ⁸	\$3,935	\$3,989	\$4,540	\$4,769	\$5,048	\$4,469	\$4,466	\$4,610	\$4,861	\$4,926
Brain Disorders	\$3,894	\$3,916	\$4,577	\$5,156	\$5,882	\$6,954	\$7,565	\$7,963	\$8,313	\$8,382
Behavioral and Social Science	\$3,688	\$3,762	<u>\$4,137</u>	\$4,547	\$5,096	\$6,499	\$7,040	\$7,329	\$7,650	\$7,781
Rare Diseases	\$3,639	\$3,679	\$4,342	\$4,613	\$5,227	\$5,655	\$5,947	\$6,191	\$6,482	\$6,355
Pediatric	\$3,486	\$3,632	\$3,959	\$4,176	\$4,499	\$4,922	\$5,347	\$5,465	\$5,752	\$5,707
Bioengineering	\$3,329	\$3,540	\$3,841	\$4,106	\$4,592	\$5,091	\$5,646	\$5,720	\$5,866	\$5,998
Clinical Trials and Supportive Activities ¹⁷	\$3,221	<u>\$3,136</u>	<u>\$3,476</u>	\$3,775	\$5,207	\$6,058	\$6,637	\$6,480	\$6,832	\$6,825
HIV/AIDS ²	\$2,978	\$3,000	\$3,000	\$3,000	\$2,995	\$3,037	\$3,076	\$3,082	\$3,194	\$3,100
Health Disparities ³⁰	\$2,734	<u>\$2,825</u>	\$3,093	\$3,168	<u>\$3,178</u>	\$3,381	<u>\$3,484</u>	\$4,362	\$4,566	\$4,963
Human Genome	\$2,701	\$2,891	\$3,200	\$3,274	\$3,626	\$3,895	\$4,340	\$4,293	\$4,477	\$4,450
Aging	\$2,556	\$2,698	\$3.150	\$3.572	\$4.084	\$4.653	\$5.276	\$5.657	\$6.069	\$5.838

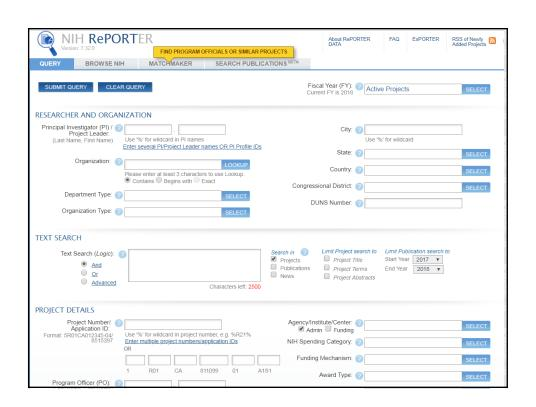
Research/Disease Areas (Dollars in millions and rounded)	2014	2015	2016	2017	2018	2019	2020 \$	2021	2022 Estimated	2023 Estimated
Clinical Research	\$11,087	\$11,366	\$12,176	\$12,695	\$13,870	\$15,868	\$17,610	\$17,681	\$18,405	\$18,383
Genetics	<u>\$7,324</u>	<u>\$7,480</u>	\$8,070	\$8,501	<u>\$9,105</u>	\$9,864	<u>\$10,544</u>	<u>\$11,010</u>	\$11,480	\$11,425
Neurosciences	<u>\$5,580</u>	\$5,742	<u>\$6,460</u>	<u>\$7,317</u>	\$8,224	<u>\$9,468</u>	<u>\$10,122</u>	<u>\$10,716</u>	\$11,163	\$11,468
Prevention	\$6,858	\$7,027	\$7,566	\$8,052	\$8,757	<u>\$9,485</u>	\$10,482	\$10,553	\$10,973	\$10,910
Infectious Diseases	\$5,002	\$5,032	\$5,518	\$5,684	\$6,024	\$6,313	\$8,301	\$8,212	\$8,324	\$8,031
Brain Disorders	\$3,894	\$3,916	\$4,577	\$5,156	\$5,882	\$6,954	\$7,565	\$7,963	\$8,313	\$8,382
Biotechnology	\$5,889	\$6,018	\$6,433	\$6,556	\$6,923	\$7,219	\$7,767	\$7,847	\$8,142	\$8,014
Cancer	\$5,392	\$5,389	\$5,589	\$5,980	\$6,335	\$6,520	\$7,035	\$7,362	\$7,644	\$7,459
Behavioral and Social Science	\$3,688	\$3,762	\$4,137	\$4,547	\$5,096	\$6,499	\$7,040	\$7,329	\$7,650	\$7,781
Clinical Trials and Supportive Activities ¹⁷	\$3,221	\$3,136	\$3,476	\$3,775	\$5,207	\$6,058	\$6,637	\$6,480	\$6,832	\$6,825
Rare Diseases	\$3,639	\$3,679	\$4,342	\$4,613	\$5,227	\$5,655	\$5,947	\$6,191	\$6,482	\$6,355
Bioengineering	\$3,329	\$3,540	\$3,841	\$4,106	\$4,592	\$5,091	\$5,646	\$5,720	\$5,866	\$5,998
Aging	\$2,556	\$2,698	<u>\$3,150</u>	\$3,572	\$4,084	\$4,653	\$5,276	\$5,657	\$6,069	\$5,838
Pediatric	\$3,486	\$3,632	\$3,959	\$4,176	\$4,499	\$4,922	<u>\$5,347</u>	\$5,465	\$5,752	\$5,707
Emerging Infectious Diseases	<u>\$1,930</u>	\$2,053	\$2,336	\$2,591	\$2,767	\$2,950	<u>\$4,867</u>	\$4,666	\$4,614	\$4,319
Women's Health 8	\$3,935	\$3,989	\$4,540	\$4,769	\$5,048	<u>\$4,469</u>	<u>\$4,466</u>	\$4,610	\$4,861	\$4,926
Neurodegenerative	\$1,743	\$1,662	\$2,058	\$2,554	\$3,085	<u>\$3,578</u>	\$4,021	<u>\$4,463</u>	\$4,803	\$4,594
Health Disparities 30	\$2.734	\$2.825	\$3,093	\$3.168	\$3.178	\$3.381	\$3.484	\$4.362	\$4.566	\$4.963











Questions and topics to be addressed in this series:

How do I break into the NIH funding pool?

What is the NIH looking to fund?

Why do I keep getting rejected?

How do I choose the appropriate IC and study section for my submission?

How do I strategize for my resubmission?

What are "innovation" and "significance"?

What can I ask my program manager?

What other types of grants are available other than the R01?

Can I submit the same proposal to more than one agency at the same time?

NIH URLs of interest:

Funded awards and investigators: Projectreporter.nih.gov/reporter.cfm

Spending, success and funding data: Report.nih.gov

Graphic representation of data by IC: report.nih.gov/ReTools/competing_research_ project.aspx

IC strategic plans: Report.nih.gov/strategicplans/index.aspx

PURDUE

