PURDUE UNIVERSITY

West Lafayette Enrollment Summary Spring Semester 2004-2005

Total 2004-05 Spring Enrollment: 35,798

Students By Classification

	Number	% of Total
Freshman* (1s & 2s)	7,060	20%
Sophomore (3s & 4s)	6,705	19%
Junior (5s & 6s)	6,597	18%
Senior (7s, 8s & 9s)	7,560	21%
Nondegree	261	1%
TOTAL UNDERGRADUATE	28,183	79%
TOTAL GRADUATE/PROF	7,615	21%
GRAND TOTAL	35,798	100%

Enrollment Status

Undergraduate		
Full-Time	26,416	94%
Part-Time	1,767	6%
Graduate		
Full-Time	4,615	69%
Part-Time	2,086	31%
Professional		
Full-Time	903	99%
Part-Time	11	1%
TOTAL FULL-TIME	31,934	89%
TOTAL PART-TIME	3,864	11%

* Freshman includes first-time, first-year students and continuing first-year students.

Resident Status

Undergraduate	Number	% of Total
Resident	18,830	67%
Nonresident	9,353	33%
Graduate		
Resident	1,546	23%
Nonresident	5,155	77%
Professional		
Resident	717	78%
Nonresident	197	22%
TOTAL RESIDENT	21,093	59%
TOTAL NONRESIDENT	14,705	41%

Ethnic Enrollment

African American	1,202	3%
American Indian	143	<1%
Asian American	1,660	5%
Hispanic American	884	2%
TOTAL ETHNIC	3,889	11%

International Students**

Undergraduate	1,686	5%
Graduate/Professional	2,872	8%
TOTAL INTERNATIONAL	4,558	13%

** International count is based on fee residence.

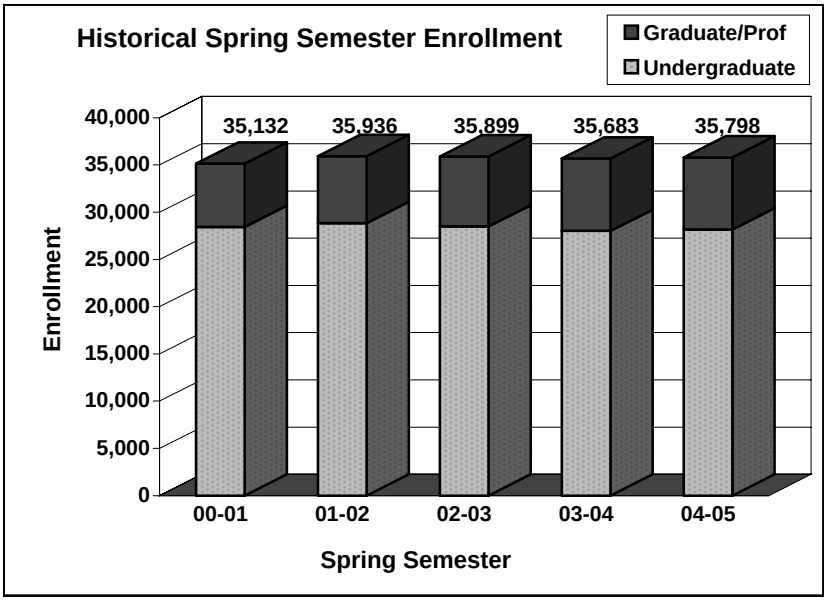

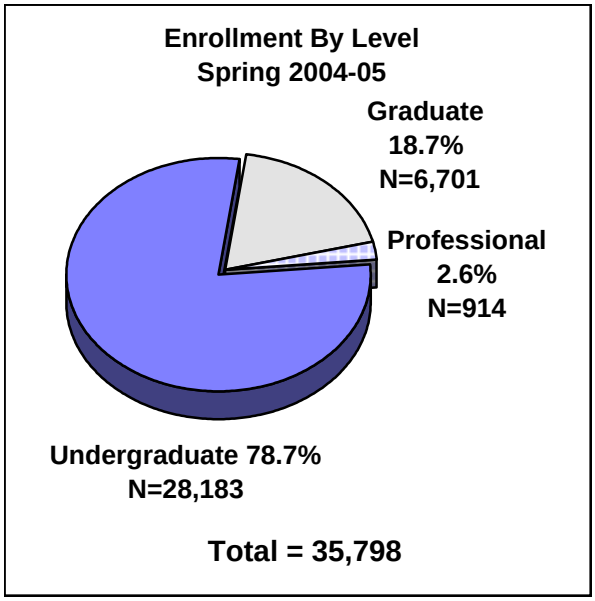

Age By Level--Spring 2004-05

Undergraduate

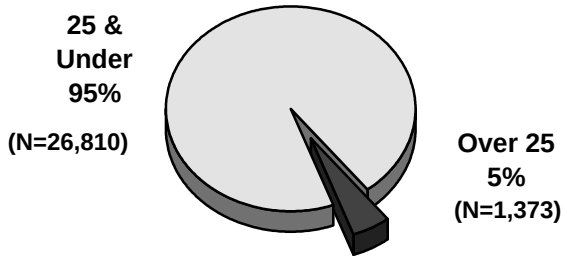

Total = 28,183

Graduate/Professional

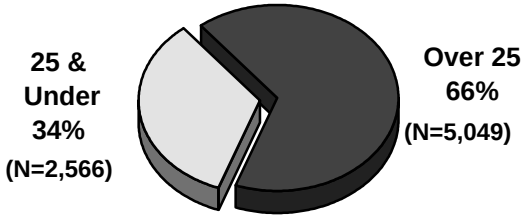

Total = 7,615

AGE DISTRIBUTION--SPRING 2004-05

LEVEL	17-19	20-21	22-23	24-25	26-30	31-35	36+	Total
Undergraduate	5,172	12,026	8,287	1,325	709	275	389	28,183
Graduate	0	9	514	1,345	2,550	1,273	1,010	6,701
Professional	1	84	320	293	163	29	24	914
TOTAL	5,173	12,119	9,121	2,963	3,422	1,577	1,423	35,798

Enrollment By Gender By Level--Spring 2004-05

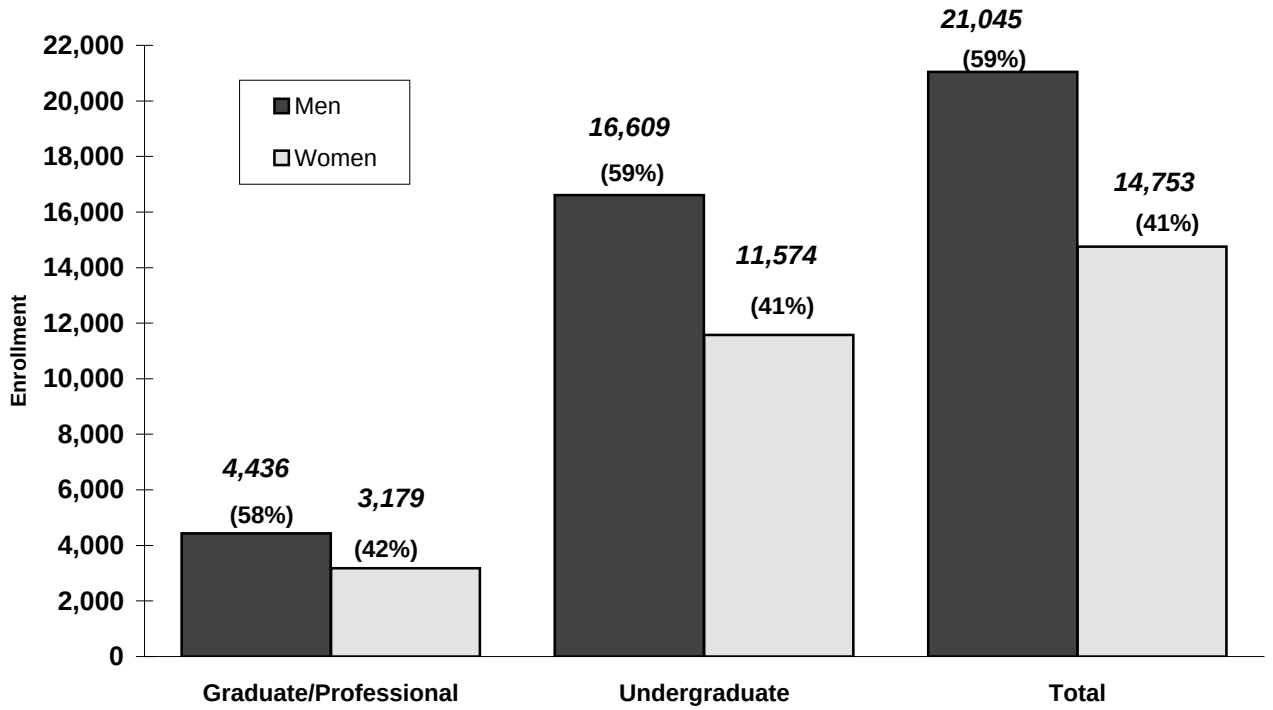

Comparison Enrollment By College/School By Level--Spring 2003-04 / 2004-05

	2003-04		2004-05		% Change	
Undergraduate Students	**Number**	**%**	**Number**	**%**	**2003-04 v.**	**2004-05**
Agriculture	**2,144**	8%	**2,178**	8%	**34**	1.6%
Consumer & Family Sciences	**1,897**	7%	**1,884**	7%	**-13**	-0.7%
Education	**971**	3%	**904**	3%	**-67**	-6.9%
Engineering	**5,754**	21%	**5,714**	20%	**-40**	-0.7%
Liberal Arts	**5,717**	20%	**5,799**	21%	**82**	1.4%
Management	**2,329**	8%	**2,269**	8%	**-60**	-2.6%
Pharmacy, Nursing, & Health Science	**1,649**	6%	**1,787**	6%	**138**	8.4%
Science	**2,418**	9%	**2,363**	8%	**-55**	-2.3%
Technology	**3,939**	14%	**3,896**	14%	**-43**	-1.1%
Veterinary Medicine	**247**	1%	**286**	1%	**39**	15.8%
Undergraduate Studies Program	**697**	2%	**869**	3%	**172**	24.7%
Nondegree	**263**	1%	**234**	1%	**-29**	-11.0%
TOTAL UNDERGRADUATE	***28,025***	*100%*	***28,183***	*100%*	**158**	0.6%
Graduate Students						
Agriculture	**427**	6%	**440**	7%	**13**	3.0%
Consumer & Family Sciences	**182**	3%	**177**	3%	**-5**	-2.7%
Education	**626**	9%	**600**	9%	**-26**	-4.2%
Engineering	**2,248**	33%	**2,173**	32%	**-75**	-3.3%
Liberal Arts	**1,008**	15%	**1,049**	16%	**41**	4.1%
Management	**698**	10%	**641**	10%	**-57**	-8.2%
Pharmacy, Nursing & Health Science	**153**	2%	**159**	2%	**6**	3.9%
Science	**952**	14%	**984**	15%	**32**	3.4%
Technology	**210**	3%	**229**	3%	**19**	9.0%
Veterinary Medicine	**77**	1%	**83**	1%	**6**	7.8%
Unassigned	**182**	3%	**166**	2%	**-16**	-8.8%
TOTAL GRADUATE	***6,763***	*100%*	***6,701***	*100%*	**-62**	-0.9%
Professional Students						
Pharmacy, Nursing & Health Science	**637**	*71%*	**655**	*72%*	**18**	2.8%
Veterinary Medicine	**258**	*29%*	**259**	*28%*	**1**	0.4%
TOTAL PROFESSIONAL	***895***	*100%*	***914***	*100%*	***19***	2.1%

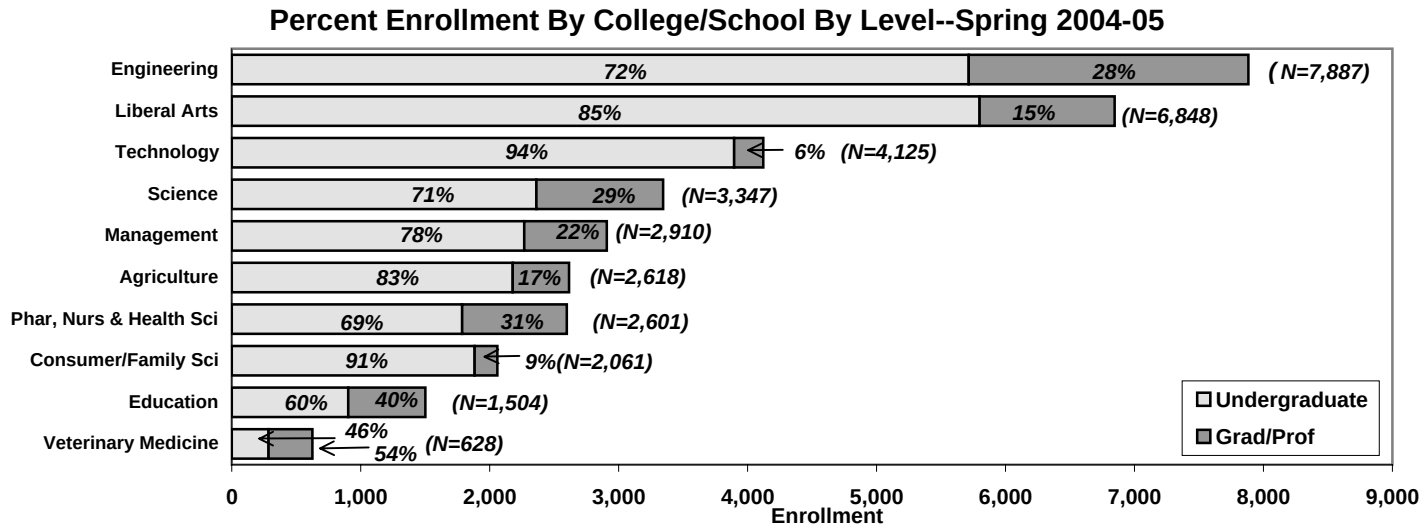

Note : excludes Undergraduate Studies program, nondegree, & unassigned students.

Comparative Enrollment Data 2003-04 / 2004-05

Classification	2003-04	2004-05	% Change
Freshman (1s & 2s)	6,550	7,060	7.8%
Sophomore (3s & 4s)	6,729	6,705	-0.4%
Junior (5s & 6s)	6,748	6,597	-2.2%
Senior (7s, 8s & 9s)	7,717	7,560	-2.0%
Nondegree	281	261	-7.1%
TOTAL UNDERGRADUATE	28,025	28,183	0.6%
TOTAL GRADUATE	6,763	6,701	-0.9%
TOTAL PROFESSIONAL	895	914	2.1%
GRAND TOTAL	35,683	35,798	0.3%
Enrollment Status	**2003-04**	**2004-05**	**% Change**
Undergraduate			
Full-Time	26,294	26,416	0.5%
Part-Time	1,731	1,767	2.1%
Graduate			
Full-Time	4,614	4,615	0.0%
Part-Time	2,149	2,086	-2.9%
Professional			
Full-Time	883	903	2.3%
Part-Time	12	11	-8.3%
TOTAL FULL-TIME	31,791	31,934	0.4%
TOTAL PART-TIME	3,892	3,864	-0.7%
GRAND TOTAL	35,683	35,798	0.3%
Full Time Equivalent*	**2003-04**	**2004-05**	**% Change**
Undergraduate	27,849	27,968	0.4%
Graduate	5,529	5,428	-1.8%
Professional	995	1,012	1.7%
TOTAL FTE	34,373	34,408	0.1%
Age	**2003-04**	**2004-05**	**% Change**
Undergraduate			
25 & Under	26,653	26,810	0.6%
Over 25	1,372	1,373	0.1%
Graduate/Professional			
25 & Under	2,644	2,566	-3.0%
Over 25	5,014	5,049	0.7%

Resident Status	2003-04	2004-05	% Change
Undergraduate			
Resident	18,684	18,830	0.8%
Nonresident	9,341	9,353	0.1%
Graduate			
Resident	1,588	1,546	-2.6%
Nonresident	5,175	5,155	-0.4%
Professional			
Resident	686	717	4.5%
Nonresident	209	197	-5.7%
TOTAL RESIDENT	20,958	21,093	0.6%
TOTAL NONRESIDENT	14,725	14,705	-0.1%
Ethnic Enrollment	**2003-04**	**2004-05**	**% Change**
African American			
Undergraduate	914	938	2.6%
Graduate/Professional	273	264	-3.3%
American Indian			
Undergraduate	101	124	22.8%
Graduate/Professional	23	19	-17.4%
Asian American			
Undergraduate	1,336	1,438	7.6%
Graduate/Professional	227	222	-2.2%
Hispanic American			
Undergraduate	644	703	9.2%
Graduate/Professional	183	181	-1.1%
TOT ETHNIC UNDERGRAD	2,995	3,203	6.9%
TOT ETHNIC GRAD/PROF	706	686	-2.8%
GRAND TOTAL ETHNIC	3,701	3,889	5.1%
International Students**	**2003-04**	**2004-05**	**% Change**
Undergraduate	1,835	1,686	-8.1%
Graduate/Professional	2,859	2,872	0.5%
TOTAL INTERNATIONAL	4,694	4,558	-2.9%
Gender	**2003-04**	**2004-05**	**% Change**
TOTAL MEN	20,931	21,045	0.5%
TOTAL WOMEN	14,752	14,753	0.0%

* Full-time equivalent enrollment is calculated by dividing total credit hours by 15 for undergraduates, professionals, and certificates, and by 12 for graduate students.
**International count is based on fee residence.

OFFICE OF ENROLLMENT MANAGEMENT
PURDUE UNIVERSITY
475 STADIUM MALL DRIVE
WEST LAFAYETTE, IN 47907-2050
(765) 494-0292
enrollmentmanagement@purdue.edu