Enrollment by Full-Time[1] and Part-Time

(for Fall Semester in Academic Years 2003-04 through 2012-13)

PURDUE UNIVERSITY College of Science

		2003-04	2004-05	2005-06	2006-07	2007-08	2008-09	2009-10	2010-11	2011-12	2012-13
Undergraduate	Full-Time	2,691	2,602	2,674	2,620	2,702	2,749	2,936	3,028	3,275	3,372
	Part-Time	113	96	96	69	63	67	61	65	83	84
Freshmen	Full-Time	955	954	978	955	1,000	1,033	1,055	967	1,085	1,093
	Part-Time	4	5	7	5	6	17	8	3	9	6
Sophomores	Full-Time	705	679	746	705	737	645	683	681	720	761
	Part-Time	7	8	12	7	9	8	5	8	9	8
Juniors	Full-Time	481	475	487	468	475	510	523	636	631	683
	Part-Time	20	10	9	11	7	6	13	4	7	10
Seniors	Full-Time	548	490	457	489	487	561	675	744	839	835
	Part-Time	81	68	66	44	41	36	35	50	58	60
Nondegree	Full-Time	2	4	6	3	3	0	0	0	0	0
	Part-Time	1	5	2	2	0	0	0	0	0	0
	Total	**2,804**	**2,698**	**2,770**	**2,689**	**2,765**	**2,816**	**2,997**	**3,093**	**3,358**	**3,456**
Professional	Full-Time	0	0	0	0	0	0	0	0	0	0
	Part-Time	0	0	0	0	0	0	0	0	0	0
	Total	**0**	**0**	**0**	**0**	**0**	**0**	**0**	**0**	**0**	**0**
Graduate	Full-Time	768	810	836	862	814	960	1,005	1,009	981	961
	Part-Time	214	225	212	202	198	123	115	152	176	153
	Total	**982**	**1,035**	**1,048**	**1,064**	**1,012**	**1,083**	**1,120**	**1,161**	**1,157**	**1,114**
Total	**Full-Time**	**3,459**	**3,412**	**3,510**	**3,482**	**3,516**	**3,709**	**3,941**	**4,037**	**4,256**	**4,333**
	Part-Time	**327**	**321**	**308**	**271**	**261**	**190**	**176**	**217**	**259**	**237**
	Total	**3,786**	**3,733**	**3,818**	**3,753**	**3,777**	**3,899**	**4,117**	**4,254**	**4,515**	**4,570**

[1]Full-time students are defined as undergraduate, professional and certificate students who carry a credit hour load of at least 12 hours, and graduate students who carry at least nine hours.

Source: Office of Enrollment Management and Analysis Reporting

PURDUE UNIVERSITY College of Science

Enrollment by Full-Time[1] and Part-Time

(for Fall Semester in Academic Years 2003-04 through 2012-13 — continued)

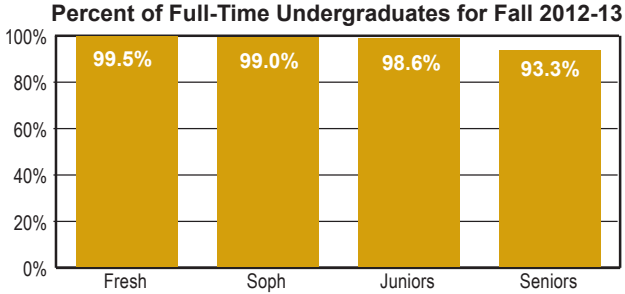

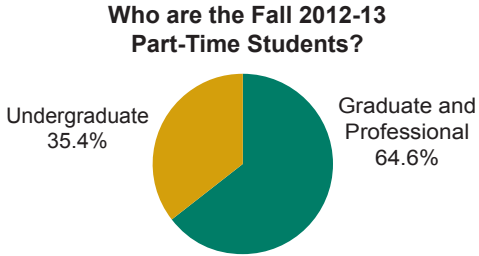

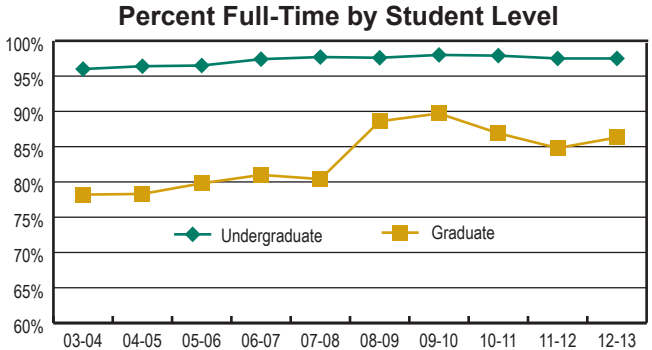

[1] Full-time students are defined as undergraduate, professional, and certificate students who carry a credit hour load of at least 12 hours and graduate students who carry at least nine hours.

Source: Office of Enrollment Management and Analysis Reporting