Regional Campus Enrollment by Level and Residency

(for Fall Semester in Academic Years 2008-09 through 2012-13)

Calumet	2008-09	2009-10	2010-11	2011-12	2012-13
Undergraduate					
Resident	7,150	7,701	7,341	7,082	6,846
Nonresident	1,203	1,304	1,323	1,557	2,066
Total	8,353	9,005	8,664	8,639	8,912
Graduate					
Resident	725	810	795	809	787
Nonresident	247	318	348	338	355
Total	972	1,128	1,143	1,147	1,142
Total Enrollment	**9,325**	**10,133**	**9,807**	**9,786**	**10,054**

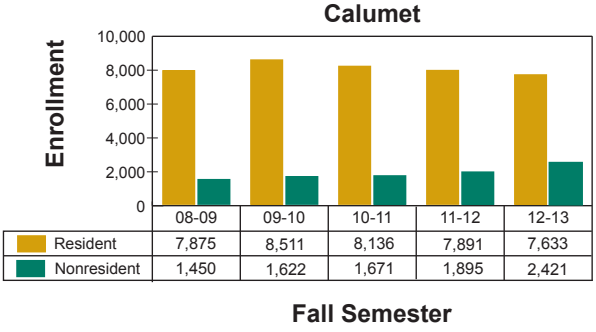

Indiana-Purdue Fort Wayne	2008-09	2009-10	2010-11	2011-12	2012-13
Undergraduate					
Resident	11,089	12,354	12,836	13,028	12,537
Nonresident	489	522	566	580	580
Total	11,578	12,876	13,402	13,608	13,117
Graduate					
Resident	724	752	737	672	607
Nonresident	36	47	53	46	47
Total	760	799	790	718	654
Total Enrollment	**12,338**	**13,675**	**14,192**	**14,326**	**13,771**

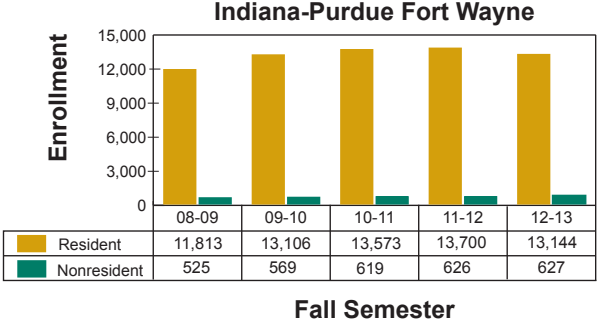

Source: Office of Institutional Research, Calumet Institutional Research and Assessment, IPFW Institutional Research and Analysis, North Central Office of Institutional Research

Regional Campus Enrollment by Level and Residency

(for Fall Semester in Academic Years 2008-09 through 2012-13 — continued)

North Central	2008-09	2009-10	2010-11	2011-12	2012-13
Undergraduate					
Resident	4,088	4,314	4,478	5,115	5,864
Nonresident	54	65	64	86	118
Total	4,142	4,379	4,542	5,201	5,982
Graduate					
Resident	100	81	65	72	65
Nonresident	3	3	7	6	1
Total	103	84	72	78	66
Total Enrollment	**4,245**	**4,463**	**4,614**	**5,279**	**6,048**

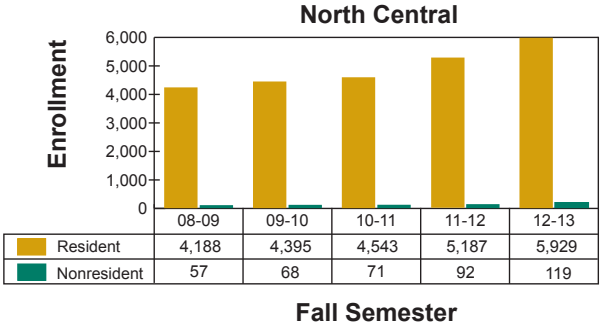

Statewide Technology	2008-09	2009-10	2010-11	2011-12	2012-13
Undergraduate					
Resident	1,262	1,288	1,253	1,146	1,066
Nonresident	99	99	102	85	79
Total	1,361	1,387	1,355	1,231	1,145
Graduate					
Resident	0	0	0	0	0
Nonresident	0	0	0	0	0
Total	0	0	0	0	0
Total Enrollment	**1,361**	**1,387**	**1,355**	**1,231**	**1,145**

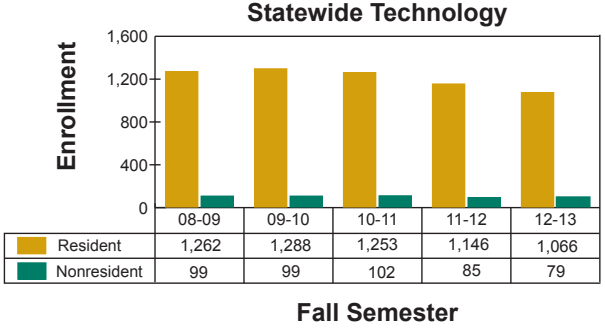

Source: Office of Institutional Research, Calumet Institutional Research and Assessment, IPFW Institutional Research and Analysis, North Central Office of Institutional Research