## *Enrollment by Full-Time[1] and Part-Time*

*(for Fall Semester in Academic Years 2003-04 through 2012-13)*

| | | 2003-04 | 2004-05 | 2005-06 | 2006-07 | 2007-08 | 2008-09 | 2009-10 | 2010-11 | 2011-12 | 2012-13 |
|---|---|---|---|---|---|---|---|---|---|---|---|
| **Undergraduate** | Full-Time | 29,051 | 28,954 | 29,196 | 29,696 | 29,688 | 30,468 | 29,851 | 29,652 | 29,620 | 29,017 |
| | Part-Time | 1,800 | 1,793 | 1,679 | 1,594 | 1,498 | 1,293 | 1,294 | 1,184 | 1,156 | 1,130 |
| **Freshmen** | Full-Time | 7,226 | 7,526 | 7,955 | 8,180 | 7,604 | 8,715 | 7,938 | 7,864 | 8,162 | 7,436 |
| | Part-Time | 124 | 269 | 142 | 290 | 309 | 296 | 278 | 250 | 218 | 166 |
| **Sophomores** | Full-Time | 7,550 | 7,447 | 7,691 | 7,870 | 8,169 | 7,242 | 7,112 | 6,701 | 6,716 | 6,886 |
| | Part-Time | 286 | 251 | 319 | 251 | 202 | 125 | 128 | 128 | 139 | 146 |
| **Juniors** | Full-Time | 7,014 | 6,703 | 6,451 | 6,688 | 6,886 | 6,754 | 6,575 | 6,628 | 6,315 | 6,482 |
| | Part-Time | 313 | 280 | 304 | 213 | 219 | 114 | 122 | 109 | 95 | 94 |
| **Seniors** | Full-Time | 7,239 | 7,255 | 7,074 | 6,948 | 7,021 | 7,751 | 8,207 | 8,449 | 8,418 | 8,189 |
| | Part-Time | 672 | 660 | 611 | 598 | 545 | 494 | 568 | 540 | 540 | 546 |
| **Nondegree** | Full-Time | 22 | 23 | 25 | 10 | 8 | 6 | 19 | 10 | 9 | 24 |
| | Part-Time | 405 | 333 | 303 | 242 | 223 | 264 | 198 | 157 | 164 | 178 |
| | **Total** | **30,851** | **30,747** | **30,875** | **31,290** | **31,186** | **31,761** | **31,145** | **30,836** | **30,776** | **30,147** |
| **Professional** | Full-Time | 889 | 910 | 895 | 903 | 908 | 888 | 902 | 902 | 909 | 936 |
| | Part-Time | 11 | 14 | 10 | 12 | 14 | 14 | 11 | 8 | 15 | 10 |
| | **Total** | **900** | **924** | **905** | **915** | **922** | **902** | **913** | **910** | **924** | **946** |
| **Graduate** | Full-Time | 4,927 | 4,881 | 4,877 | 4,898 | 4,953 | 5,545 | 5,734 | 5,838 | 5,664 | 5,806 |
| | Part-Time | 2,169 | 2,101 | 2,055 | 2,125 | 2,041 | 1,882 | 1,905 | 2,142 | 2,273 | 2,357 |
| | **Total** | **7,096** | **6,982** | **6,932** | **7,023** | **6,994** | **7,427** | **7,639** | **7,980** | **7,937** | **8,163** |
| **Total** | **Full-Time** | **34,867** | **34,745** | **34,968** | **35,497** | **35,549** | **36,901** | **36,487** | **36,392** | **36,193** | **35,759** |
| | **Part-Time** | **3,980** | **3,908** | **3,744** | **3,731** | **3,553** | **3,189** | **3,210** | **3,334** | **3,444** | **3,497** |
| | **Total** | **38,847** | **38,653** | **38,712** | **39,228** | **39,102** | **40,090** | **39,697** | **39,726** | **39,637** | **39,256** |

[1]Full-time students are defined as undergraduate, professional and certificate students who carry a credit hour load of at least 12 hours and graduate students who carry at least nine hours.

***Source: Office of Enrollment Management and Analysis Reporting***

## *Enrollment by Full-Time[1] and Part-Time*

*(for Fall Semester in Academic Years 2003-04 through 2012-13 — continued)*

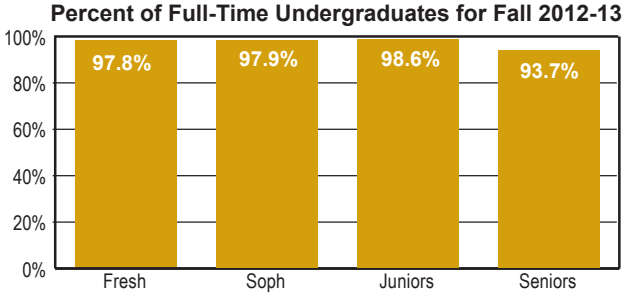


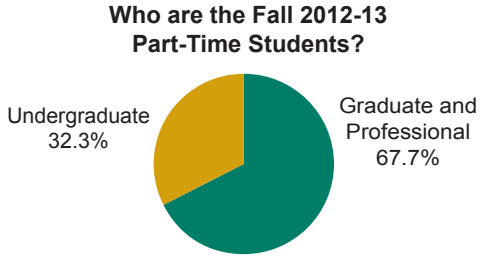


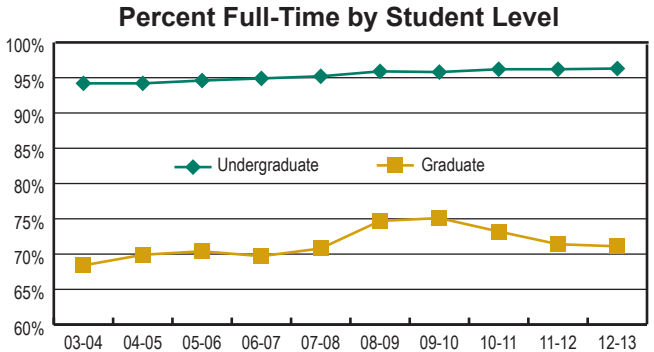


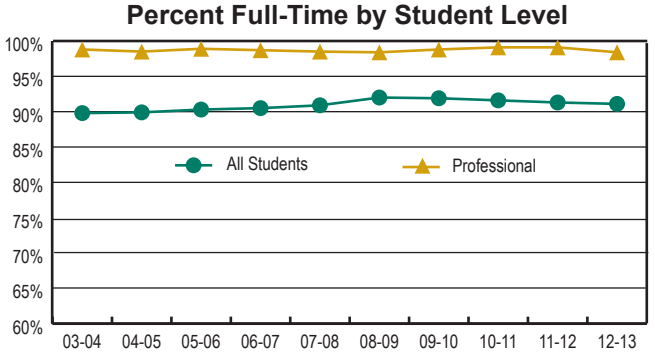


[1] Full-time students are defined as undergraduate, professional, and certificate students who carry a credit hour load of at least 12 hours and graduate students who carry at least nine hours.

***Source: Office of Enrollment Management and Analysis Reporting***