Enrollment by Student Level

(for Fall Semester in Academic Years 2010-11 through 2012-13)

	2010-11	2011-12	2012-13
Undergraduate Students	4,713	4,547	4,333
Freshmen	884	973	782
Sophomores	976	865	939
Juniors	1,192	1,073	1,005
Seniors	1,661	1,636	1,607
Nondegree	0	0	0
Professional Students	0	0	0
Graduate Students	491	506	529
Total	**5,204**	**5,053**	**4,862**
Percent Undergraduate	90.6%	90.0%	89.1%
Percent Graduate/Professional	9.4%	10.0%	10.9%

[1]The College of Health and Human Sciences was formed administratively on July 1, 2010. Students officially will be enrolled January 2011. The new college brings together nine academic units including all programs from the College of Consumer & Family Sciences; Health and Kinesiology, Psychological Sciences, and Speech, Language and Hearing Sciences from the College of Liberal Arts; and the Health Sciences and Nursing programs from the College of Pharmacy, Nursing and Health Sciences (renamed the College of Pharmacy).

Source: Office of Enrollment Management and Analysis Reporting

Enrollment by Full-Time[2] and Part-Time

(for Fall Semester in Academic Years 2010-11 through 2012-13)

		2010-11	2011-12	2012-13
Undergraduate	Full-Time	4,595	4,429	4,229
	Part-Time	118	118	104
Freshmen	Full-Time	882	967	782
	Part-Time	2	6	0
Sophomores	Full-Time	969	856	933
	Part-Time	7	9	6
Juniors	Full-Time	1,177	1,064	994
	Part-Time	15	9	11
Seniors	Full-Time	1,567	1,542	1,520
	Part-Time	94	94	87
Nondegree	Full-Time	0	0	0
	Part-Time	0	0	0
	Total	**4,713**	**4,547**	**4,333**
Professional	Full-Time	0	0	0
	Part-Time	0	0	0
	Total	**0**	**0**	**0**
Graduate	Full-Time	386	412	396
	Part-Time	105	94	133
	Total	**491**	**506**	**529**
Total	**Full-Time**	**4,981**	**4,841**	**4,625**
	Part-Time	**223**	**212**	**237**
	Total	**5,204**	**5,053**	**4,862**

[1]The College of Health and Human Sciences was formed administratively on July 1, 2010. Students officially will be enrolled January 2011. The new college brings together nine academic units including all programs from the College of Consumer & Family Sciences; Health and Kinesiology, Psychological Sciences, and Speech, Language and Hearing Sciences from the College of Liberal Arts; and the Health Sciences and Nursing programs from the College of Pharmacy, Nursing and Health Sciences (renamed the College of Pharmacy).

[2]Full-time students are defined as undergraduate, professional and certificate students who carry a credit hour load of at least 12 hours, and graduate students who carry at least nine hours.

Source: Office of Enrollment Management and Analysis Reporting

Enrollment by Full-Time[2] and Part-Time

(for Fall Semester in Academic Years 2010-11 through 2012-13 — continued)

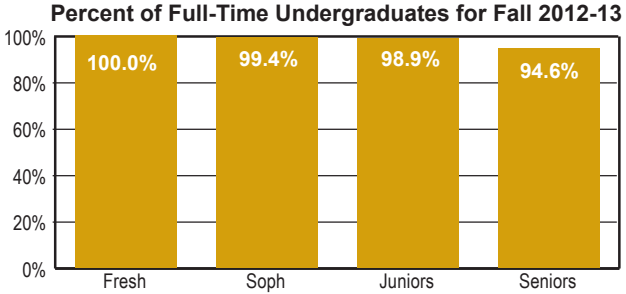

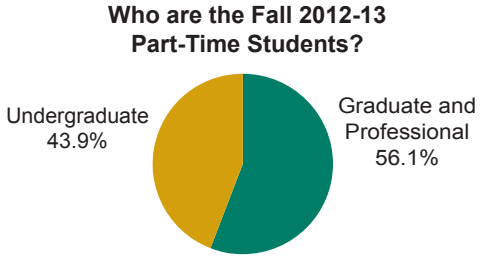

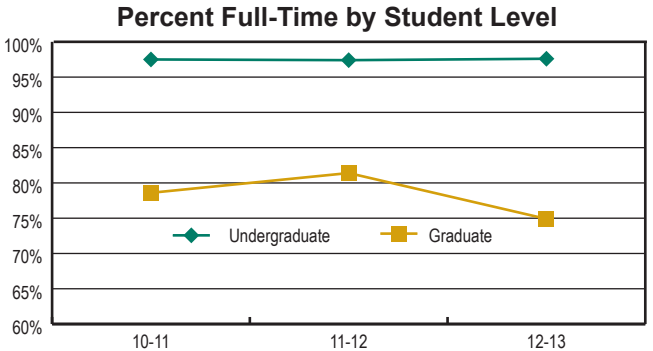

[1]The College of Health and Human Sciences was formed administratively on July 1, 2010. Students officially will be enrolled January 2011. The new college brings together nine academic units including all programs from the College of Consumer & Family Sciences; Health and Kinesiology, Psychological Sciences, and Speech, Language and Hearing Sciences from the College of Liberal Arts; and the Health Sciences and Nursing programs from the College of Pharmacy, Nursing and Health Sciences (renamed the College of Pharmacy).

[2]Full-time students are defined as undergraduate, professional, and certificate students who carry a credit hour load of at least 12 hours and graduate students who carry at least nine hours.

Source: Office of Enrollment Management and Analysis Reporting

Enrollment by Residency

(for Fall Semester in Academic Years 2010-11 through 2012-13)

	2010-11	2011-12	2012-13
Undergraduate			
Resident	3,484	3,303	3,110
Nonresident	1,229	1,244	1,223
Total	**4,713**	**4,547**	**4,333**
Professional			
Resident	0	0	0
Nonresident	0	0	0
Total	**0**	**0**	**0**
Graduate			
Resident	165	172	174
Nonresident	326	334	355
Total	**491**	**506**	**529**
Campus Total			
Resident	3,649	3,475	3,284
Nonresident	1,555	1,578	1,578
Total	**5,204**	**5,053**	**4,862**

[1]The College of Health and Human Sciences was formed administratively on July 1, 2010. Students officially will be enrolled January 2011. The new college brings together nine academic units including all programs from the College of Consumer & Family Sciences; Health and Kinesiology, Psychological Sciences, and Speech, Language and Hearing Sciences from the College of Liberal Arts; and the Health Sciences and Nursing programs from the College of Pharmacy, Nursing and Health Sciences (renamed the College of Pharmacy).

Source: Office of Enrollment Management and Analysis Reporting

Residency as a Percentage of Enrollment by Student Level

(for Fall Semester in Academic Years 2010-11 through 2012-13)

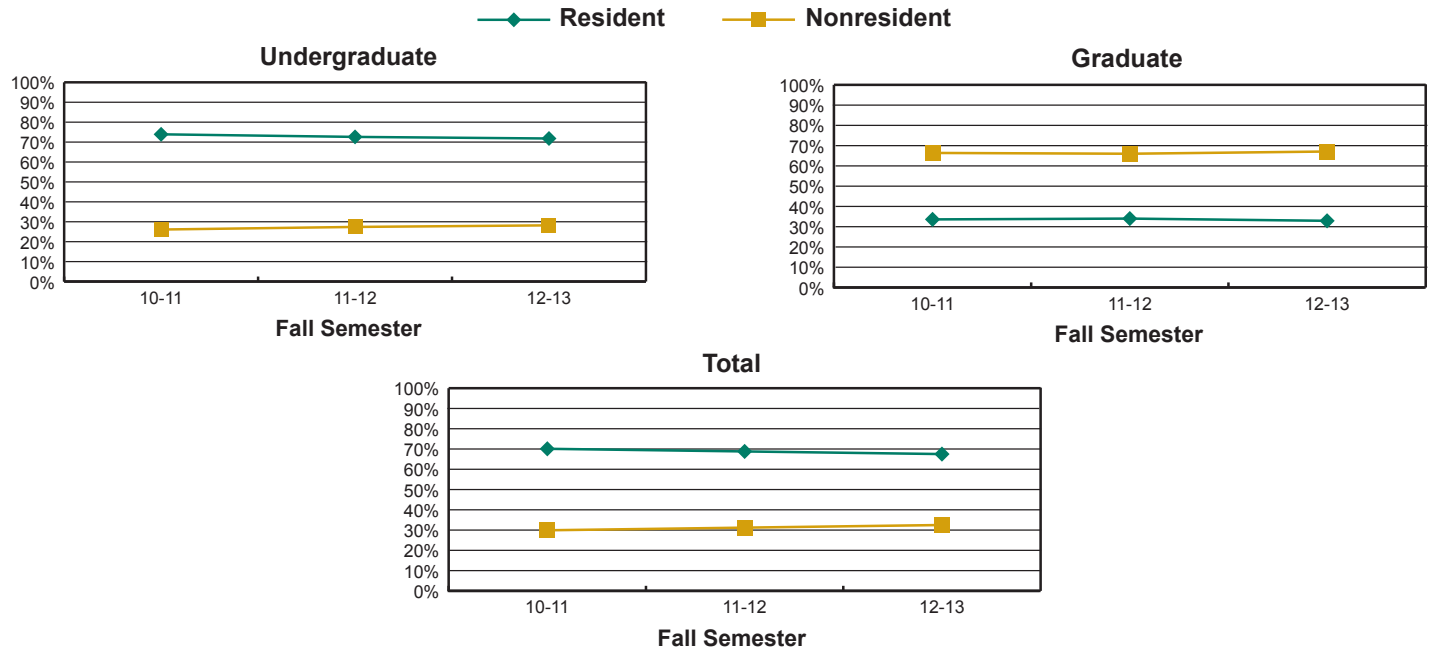

[1]The College of Health and Human Sciences was formed administratively on July 1, 2010. Students officially will be enrolled January 2011. The new college brings together nine academic units including all programs from the College of Consumer & Family Sciences; Health and Kinesiology, Psychological Sciences, and Speech, Language and Hearing Sciences from the College of Liberal Arts; and the Health Sciences and Nursing programs from the College of Pharmacy, Nursing and Health Sciences (renamed the College of Pharmacy).

Source: Office of Enrollment Management and Analysis Reporting

Full-Time Equivalency and Credit Hours[2]

(for Fall Semester in Academic Years 2010-11 through 2012-13)

	2010-11	2011-12	2012-13
Full-Time Equivalency			
Undergraduate	4,727	4,565	4,345
Professional	0	0	0
Graduate	385	408	420
Total	5,112	4,973	4,765
Credit Hours			
Undergraduate	70,902	68,476	65,178
Professional	0	0	0
Graduate	4,620	4,894	5,035
Total	75,522	73,370	70,213
Average Credit Hours per Student Headcount			
Undergraduate	15.0	15.1	15.0
Professional	0.0	0.0	0.0
Graduate	9.4	9.7	9.5
Total	14.5	14.5	14.4
Enrollment Headcount			
Undergraduate	4,713	4,547	4,333
Professional	0	0	0
Graduate	491	506	529
Total	5,204	5,053	4,862

[1]The College of Health and Human Sciences was formed administratively on July 1, 2010. Students officially will be enrolled January 2011. The new college brings together nine academic units including all programs from the College of Consumer & Family Sciences; Health and Kinesiology, Psychological Sciences, and Speech, Language and Hearing Sciences from the College of Liberal Arts; and the Health Sciences and Nursing programs from the College of Pharmacy, Nursing and Health Sciences (renamed the College of Pharmacy).

[2]IPEDS definition of calculating Professional credit hours by dividing by 12 effective 2008-09.

Note: Full-time equivalent enrollment is calculated by dividing total credit hours by 15 for undergraduate and certificate students, and by 12 for graduate and professional students.

Source: Office of Enrollment Management and Analysis Reporting

Enrollment by Gender

(for Fall Semester in Academic Years 2010-11 through 2012-13)

	2010-11	2011-12	2012-13
Undergraduate			
Men	1,241	1,168	1,120
Women	3,472	3,379	3,213
Total	4,713	4,547	4,333
Percent Women	73.7%	74.3%	74.2%
Professional			
Men	0	0	0
Women	0	0	0
Total	0	0	0
Percent Women	0.0%	0.0%	0.0%
Graduate			
Men	127	123	123
Women	364	383	406
Total	491	506	529
Percent Women	74.1%	75.7%	76.7%
Total			
Men	**1,368**	**1,291**	**1,243**
Women	**3,836**	**3,762**	**3,619**
Total	**5,204**	**5,053**	**4,862**
Percent Women	**73.7%**	**74.5%**	**74.4%**

[1]The College of Health and Human Sciences was formed administratively on July 1, 2010. Students officially will be enrolled January 2011. The new college brings together nine academic units including all programs from the College of Consumer & Family Sciences; Health and Kinesiology, Psychological Sciences, and Speech, Language and Hearing Sciences from the College of Liberal Arts; and the Health Sciences and Nursing programs from the College of Pharmacy, Nursing and Health Sciences (renamed the College of Pharmacy).

Source: Office of Enrollment Management and Analysis Reporting

Female Enrollment by Student Level

(for Fall Semester in Academic Years 2010-11 through 2012-13)

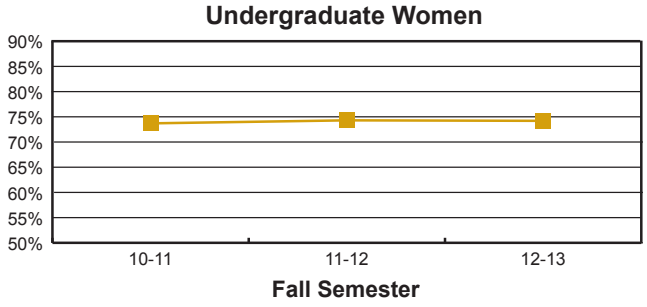

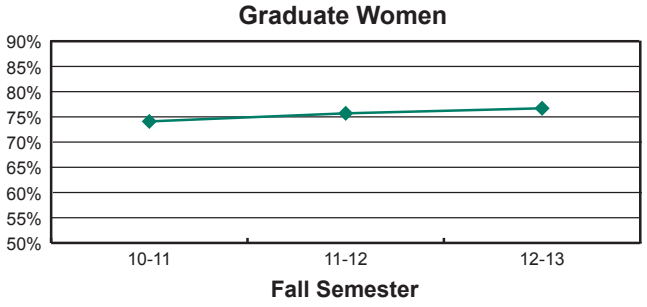

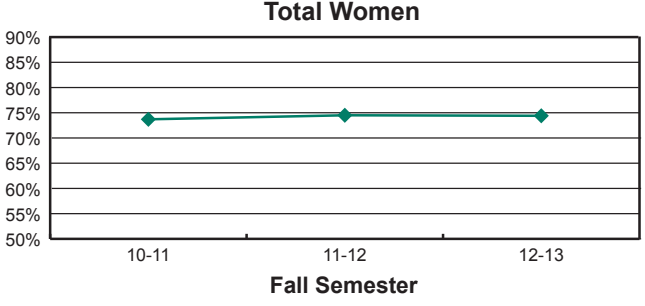

[1]The College of Health and Human Sciences was formed administratively on July 1, 2010. Students officially will be enrolled January 2011. The new college brings together nine academic units including all programs from the College of Consumer & Family Sciences; Health and Kinesiology, Psychological Sciences, and Speech, Language and Hearing Sciences from the College of Liberal Arts; and the Health Sciences and Nursing programs from the College of Pharmacy, Nursing and Health Sciences (renamed the College of Pharmacy).

Source: Office of Enrollment Management and Analysis Reporting

Enrollment by Race/Ethnicity

(for Fall Semester in Academic Years 2010-11 through 2012-13)

Undergraduate	2010-11	2011-12	2012-13
American Indian or Alaska Native	20	8	9
Asian	196	170	149
Black or African American	223	226	176
Hispanic or Latino	160	167	170
Native Hawaiian or Other Pacific Islander	1	1	3
Two or More Races	37	68	72
Unknown	85	83	100
Minorities	**637**	**640**	**579**
U.S. Students[2]	**4,569**	**4,321**	**4,062**
Undergraduate Students Total	**4,713**	**4,547**	**4,333**
Percent Minorities of all Undergraduates	*13.5%*	*14.1%*	*13.4%*
Percent Minority of U.S. Undergraduates[3]	*13.9%*	*14.8%*	*14.3%*
Underrepresented Minority (URM)[4]	**427**	**442**	**400**
Percent URM of all Undergraduates	*9.1%*	*9.7%*	*9.2%*
Percent URM of U.S. Undergraduates	*9.3%*	*10.2%*	*9.8%*

[1]The College of Health and Human Sciences was formed administratively on July 1, 2010. Students officially will be enrolled January 2011. The new college brings together nine academic units including all programs from the College of Consumer & Family Sciences; Health and Kinesiology, Psychological Sciences, and Speech, Language and Hearing Sciences from the College of Liberal Arts; and the Health Sciences and Nursing programs from the College of Pharmacy, Nursing and Health Sciences (renamed the College of Pharmacy).

[2]U.S. students are residents of the United States. The value is the total student headcount minus the International student headcount (based on citizenship/visa codes).

[3]Percent Minority of U.S. students is calculated by taking Minorities divided by U.S. Students.

[4]Underrepresented Minority includes any indication of American Indian or Alaska Native, Black or African American, Hispanic or Latino, or Native Hawaiian/Other Pacific Islanders, including a break out of those from the Two or More Races category.

Source: Office of Enrollment Management and Analysis Reporting

Enrollment by Race/Ethnicity

(for Fall Semester in Academic Years 2010-11 through 2012-13 — continued)

Professional	2010-11	2011-12	2012-13
American Indian or Alaska Native	0	0	0
Asian	0	0	0
Black or African American	0	0	0
Hispanic or Latino	0	0	0
Native Hawaiian or Other Pacific Islander	0	0	0
Two or More Races	0	0	0
Unknown	0	0	0
Minorities	**0**	**0**	**0**
U.S. Students[2]	**0**	**0**	**0**
Professional Students Total	**0**	**0**	**0**
Percent Minorities of all Professional Students	*0.0%*	*0.0%*	*0.0%*
Percent Minority of U.S. Professional Students[3]	*0.0%*	*0.0%*	*0.0%*
Underrepresented Minority (URM)[4]	**0**	**0**	**0**
Percent URM of all Professional Students	*0.0%*	*0.0%*	*0.0%*
Percent URM of U.S. Professional Students	*0.0%*	*0.0%*	*0.0%*

[1]The College of Health and Human Sciences was formed administratively on July 1, 2010. Students officially will be enrolled January 2011. The new college brings together nine academic units including all programs from the College of Consumer & Family Sciences; Health and Kinesiology, Psychological Sciences, and Speech, Language and Hearing Sciences from the College of Liberal Arts; and the Health Sciences and Nursing programs from the College of Pharmacy, Nursing and Health Sciences (renamed the College of Pharmacy).

[2]U.S. students are residents of the United States. The value is the total student headcount minus the International student headcount (based on citizenship/visa codes).

[3]Percent Minority of U.S. students is calculated by taking Minorities divided by U.S. Students.

[4]Underrepresented Minority includes any indication of American Indian or Alaska Native, Black or African American, Hispanic or Latino, or Native Hawaiian/Other Pacific Islanders, including a break out of those from the Two or More Races category.

Source: Office of Enrollment Management and Analysis Reporting

Enrollment by Race/Ethnicity

(for Fall Semester in Academic Years 2010-11 through 2012-13 — continued)

Graduate	2010-11	2011-12	2012-13
American Indian or Alaska Native	2	2	1
Asian	16	12	13
Black or African American	17	15	17
Hispanic or Latino	8	12	14
Native Hawaiian or Other Pacific Islander	0	0	0
Two or More Races	2	4	5
Unknown	11	11	7
Minorities	**45**	**45**	**50**
U.S. Students[2]	**350**	**345**	**338**
Graduate Students Total	**491**	**506**	**529**
Percent Minorities of all Graduate Students	*9.2%*	*8.9%*	*9.5%*
Percent Minority of U.S. Graduate Students[3]	*12.9%*	*13.0%*	*14.8%*
Underrepresented Minority (URM)[4]	**27**	**30**	**35**
Percent URM of all Graduate Students	*5.5%*	*5.9%*	*6.6%*
Percent URM of U.S. Graduate Students	*7.7%*	*8.7%*	*10.4%*
Total Percent Ethnic Minorities of all Students	**13.1%**	**13.6%**	**12.9%**
Total Percent Minority Domestic of all Students	**13.9%**	**14.7%**	**14.3%**

[1]The College of Health and Human Sciences was formed administratively on July 1, 2010. Students officially will be enrolled January 2011. The new college brings together nine academic units including all programs from the College of Consumer & Family Sciences; Health and Kinesiology, Psychological Sciences, and Speech, Language and Hearing Sciences from the College of Liberal Arts; and the Health Sciences and Nursing programs from the College of Pharmacy, Nursing and Health Sciences (renamed the College of Pharmacy).

[2]U.S. students are residents of the United States. The value is the total student headcount minus the International student headcount (based on citizenship/visa codes).

[3]Percent Minority of U.S. students is calculated by taking Minorities divided by U.S. Students.

[4]Underrepresented Minority includes any indication of American Indian or Alaska Native, Black or African American, Hispanic or Latino, or Native Hawaiian/Other Pacific Islanders, including a break out of those from the Two or More Races category.

Source: Office of Enrollment Management and Analysis Reporting

Enrollment by International[2] Students

(for Fall Semester in Academic Years 2010-11 through 2012-13)

	2010-11	2011-12	2012-13
Undergraduate	144	226	271
Professional	0	0	0
Graduate	141	161	191
Total	**285**	**387**	**462**

[1]The College of Health and Human Sciences was formed administratively on July 1, 2010. Students officially will be enrolled January 2011. The new college brings together nine academic units including all programs from the College of Consumer & Family Sciences; Health and Kinesiology, Psychological Sciences, and Speech, Language and Hearing Sciences from the College of Liberal Arts; and the Health Sciences and Nursing programs from the College of Pharmacy, Nursing and Health Sciences (renamed the College of Pharmacy).
[2]International count is based on citizenship/visa codes.

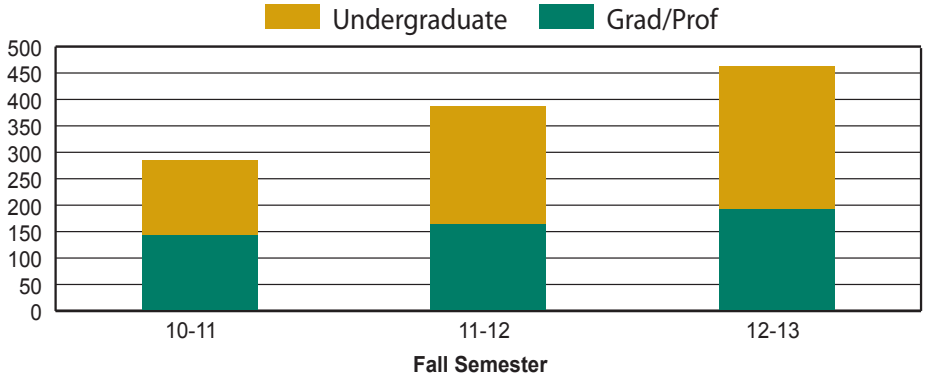

Source: Office of Enrollment Management and Analysis Reporting